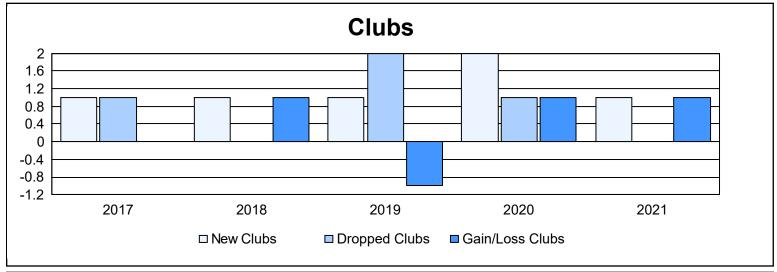
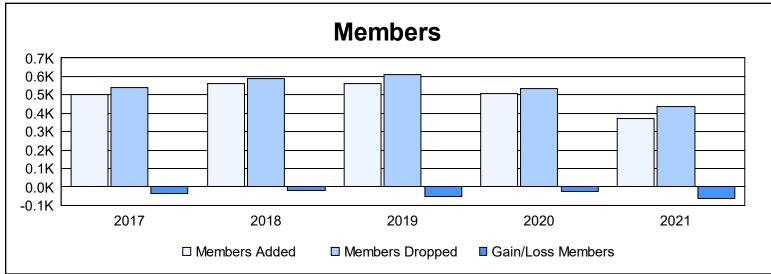
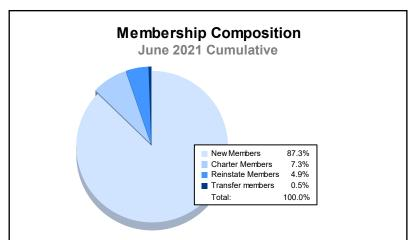
District 356 D As of June 2021 Cumulative

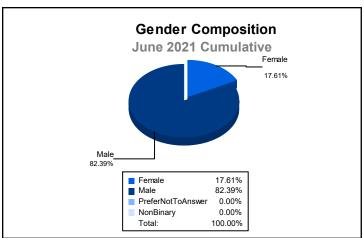
Year	New Clubs	Dropped Clubs	Gain/ Loss Clubs	New Members	Charter Members	Reinstate Members	Transfer Members	Total Member Added	Total Members Dropped	Gain/ Loss Members
2016-2017	1	1	0	439	46	8	8	501	539	-38
2017-2018	1	0	1	494	57	11	2	564	586	-22
2018-2019	1	2	-1	512	31	16	3	562	612	-50
2019-2020	2	1	1	400	89	10	6	505	532	-27
2020-2021	1	0	1	324	27	18	2	371	436	-65
Average	1	1	0	434	50	13	4	501	541	-40





MBR0065 Page 1 of 2 5/10/2022 2:54:56AM





MBR0065 Page 2 of 2 5/10/2022 2:54:56AM